
# Boston & Maine Railroad Historical Society Incorporated

# File 14

# Railroad Station Signs & Related Equipment Hardware Collection





# Boston & Maine Railroad Station Lowell, MA

Lowell, MA New Hampshire Division Terminus of original Boston & Lowell Railroad in 1835. MP 49.53 from Boston.

Enamel Reproduction Sign:

**B&MRRHS** Collection

# Boston & Maine Railroad

Donation by; Lester H. Stephenson Jr.

**Destination Scrolls** 







### Bennett Hall Railroad Station

Bennett Hall, Billerica, MA Terminal Division On Lexington Branch MP 20.69 from Boston. This section north of Bedford was commonly known as the "B&B" or Bedford & Billerica after the original 2 foot gauge line built between those towns circa 1870.

Bennet Hall: 69"x 11" Porcelain Sign.



Middlesex, Lowell, MA

Engine House and Turntable built in 1920 at MP 27.28 from Boston.

1.7 miles north of Lowell on the New Hampshire Division.

On original Nashua and Lowell Railroad. Circa 1838

Was not a passenger stop.

As for the Middlesex Sign was found by the New Hampshire Main line in 1969. Mounted by 2 bolts on a leaning wood or concrete post.

The sign was from eastern/southern end of the Middlesex engine house lead.

Middlesex : 54" x 11" wood Sign

Donation by; Carl R. Byron





# Woburn Railroad Station

#### Woburn, MA:

Station on so-called "Loop" through town center just west of original Boston & Lowell main line of 1835. MP 9.96 from Boston.

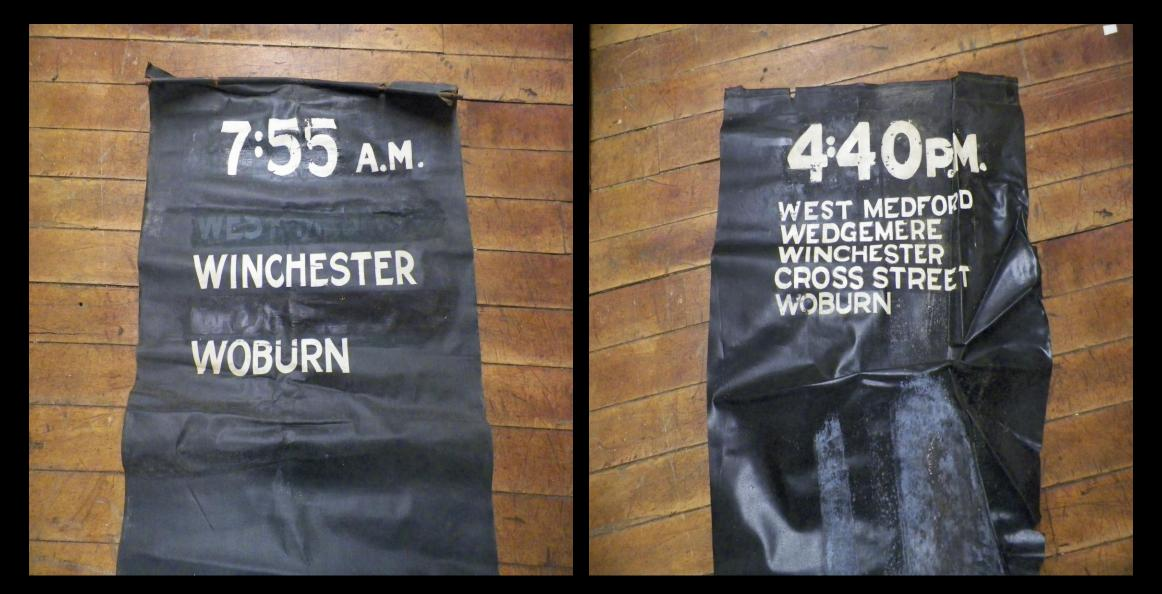
Woburn: 39.5"x 12" Wooden Sign:

Donation by; Charles Smith

# Boston & Maine Railroad

Donation by; Lester H. Stephenson Jr.

**Destination Scrolls** 







# North Chelmsford Station

North Chelmsford, MA New Hampshire Division On original Nashua & Lowell Railroad. Circa 1838 Where Stony Brook line branches off. MP 28.55 from Boston.

North Chelmsford: 92"x 12" Wooden Sign

Donation by; Mark C. Day Restored by member Sandy Shepherd

#### North Chelmsford Station Sign Restored by B&MRRHS Member Sandy Shepherd











#### Wedgemere Railroad Station East Side

Wedgemere, Winchester, MA. Section of the town south of town center. New Hampshire Division On original Boston & Lowell Railroad of 1835. MP 7.34 from Boston.

Wedgemere 56"x 12" Wooden Sign.

### Wedgemere Railroad Station, East Side

Destination Scroll, Donation by; Robert Jones







## Winchester Railroad Station


Winchester, MA New Hampshire Division On original Boston & Lowell Railroad of 1835. MP 7.82 from Boston.

Wooden 68" x 12" Sign

### Boston & Maine Railroad

Donation by; Lester H. Stephenson Jr.

**Destination Scrolls** 







# Salem N.H. Railroad Station

The Salem Depot was built in 1867 represents the town rail center. On the original Manchester & Lawrence Railroad, circa 1840 and later the Boston & Maine Railroad The Salem N.H. Station located on the Manchester & Lawrence Branch, part of the Portland Division. MP 32.97 from Boston.

Porcelain Sign: 48" x 11"





# Fitchburg Railroad Station

With its tall Clock Tower viewed from Water St. The Building was destroyed in October 1962

Fitchburg , MA: Fitchburg Division Terminus of original Fitchburg Railroad in 1845. MP 49.53 from Boston.

Fitchburg: 56" x 12" Wooden Sign.





### West Fitchburg Station

West Fitchburg, MA Fitchburg Division On original Vermont & Massachusetts Railroad circa 1846. Not listed in either public or employee Timetables by 1944.

West Fitchburg: 92" x 12" Porcelain Sign.





# MT Tom Railroad Station

#### Mt Tom MA. Fitchburg Division/Conn River Line MP 14.72 from Springfield, MA On Original Conn River Railroad circa 1845.

MT Tom: 42"x 10.5" Porcelain Sign






### Woodmere Railroad Whistle Stop

Woodmere, Rindge, N.H. Fitchburg Division. On the Worcester Branch, MP 43.49 from Worcester, between Winchendon, MA and Peterboro, N.H. Named Sunshine Lake pre-1908.

Woodmere: 58" x 10.5" Porcelain Sign





# Schaghticoke Railroad Station

Schaghticoke New York Fitchburg Division On original Troy & Boston line { which reached no further east than North Adams in 1859 } MP 177.99 from Boston.

Schaghticoke: 76"x 11" Porcelain Sign.





#### West Hollis Railroad Station

West Hollis, New Hampshire Fitchburg Division On original Worcester, Nashua & Portland Circa 1870. MP 11.68 from Ayer, MA.

West Hollis: 64"x 11" Porcelain Sign.





### Hubbardston Station

Hubbardston, MA: Fitchburg Division. MP 20.03 from Worcester on the Peterboro, later Gardner, Branch. Originally on the Boston, Barre & Gardner Railroad circa 1874.

Hubbardston: 76"x 11" Porcelain Sign.



The B&MRHS Archives Presently has no Photograph of the Whately Station

#### Whately Station

Whately, MA: Fitchburg Division / Conn River Line. MP 26.15 from Springfield. On original Conn River Railroad circa 1845.

Whately: 52"x 10.5" Porcelain Sign.





#### **Danville Junction Station**

Danville Junction: Located between Lewiston & Waterville, Maine. On Maine Central Railroad. Where the Maine Central & Grand Trunk & Canadian National's Portland –Montreal Line crossed.

Danville Jct: 96"x 12" Wooden Sign.





#### **Sterling Junction Station**

Sterling Junction 34 miles from Nashua, and 12 miles from Worcester, on the Worcester and Nashua Railroad.

The Fitchburg & Worcester Railroad branches off here from Fitchburg.

Sterling Junction 96"x 10 ½" Porcelain Sign





#### **Riverhill Station**

Riverhill New Hampshire

The portion of the Concord & Claremont that this depot was located on was abandoned by the Boston & Maine Railroad in 1960 due to a flood control project that would have resulted in a costly relocation of the rail line. The station once stood at the railroad crossing on Carter Hill Road. The Station sign is approximately 11" high and about 61" long.

#### Donation by; Andrew Wilson





#### Penacook Station

Penacook New Hampshire Penacook is on the line of the Boston & Maine Railroad, Concord Division, it being the first station north of Concord, and about seven miles from the capital.

The station sign is approximately 11" high and 55" long.

Donation by; Robert O. Wilson

# Boston & Maine Railroad Historical Society Acknowledgement

- The following donations have made it possible to preserve the Boston & Maine Railroad Station Signs, as part of our New England railroad history.
- Anonymous Donors:
- Donors:
- Carl R. Byron, Mark C. Day, Charles Smith
- Andrew Wilson & Robert O. Wilson
- The H. Arnold Wilder, Collection
- Photographs from the B&MRRHS Archive Collection
- Information from: Carl R. Byron, Richard K. Hurst, Frederick N. Nowell, III, Archives Chairman.

 Submitted by The Hardware Committee Boston & Maine Railroad Historical Society